UNITED STATES

SECURITIES AND EXCHANGE COMMISSION

WASHINGTON, D.C. 20549

FORM 8-K

CURRENT REPORT

Pursuant to Section 13 or 15(d) of the Securities Exchange Act of 1934

Date of Report (Date of earliest event reported): January 14, 2019

DESTINATION XL GROUP, INC.

(Exact name of Registrant as Specified in Its Charter)

Delaware (State or Other Jurisdiction of Incorporation) 01-34219

(Commission File Number)

04-2623104

(IRS Employer Identification No.)

555 Turnpike Street, Canton, Massachusetts (Address of Principal Executive Offices)

02021 (Zip Code)

Registrant's Telephone Number, Including Area Code: (781) 828-9300

Check the appropriate box below if the Form 8-K filing is intended to simultaneously satisfy the filing obligation of the registrant under any of the following provisions (see General Instructions A.2. below):
☐ Written communications pursuant to Rule 425 under the Securities Act (17 CFR 230.425)
Soliciting material pursuant to Rule 14a-12 under the Exchange Act (17 CFR 240.14a-12)
Pre-commencement communications pursuant to Rule 14d-2(b) under the Exchange Act (17 CFR 240.14d-2(b))
Pre-commencement communications pursuant to Rule 13e-4(c) under the Exchange Act (17 CFR 240.13e-4(c))
Indicate by check mark whether the registrant is an emerging growth company as defined in Rule 405 of the Securities Act of 1933 (§ 230.405 of this chapter) or Rule 12b-2 of the Securities Exchange Act of 1934 (§ 240.12b-2 of this chapter).
Emerging growth company \square
If an emerging growth company, indicate by check mark if the registrant has elected not to use the extended transition period for complying with any new or revised financial accounting standards provided pursuant to Section 13(a) of the Exchange Act. \Box

Item 7.01 –Regulation FD Disclosure

On January 14, 2019, Destination XL Group, Inc. (the "Company") issued a press release announcing holiday sales for the nine weeks ended January 5, 2019 and reaffirmed its full-year guidance for the fiscal year ending February 2, 2019 ("fiscal 2018"). A copy of this press release is furnished herewith as Exhibit 99.1.

The Company will be presenting a slide presentation at the 2019 ICR Conference on Tuesday, January 15, 2019 at 11:00 a.m. Eastern Time. A copy of the slides that will be used for that presentation is furnished herewith as Exhibit 99.2.

The presentation will be webcast live in the Investor Relations section of the Company's website at investor.destinationxl.com. The full slide presentation will also be available on the Company's website at investor.destinationxl.com.

Item 9.01 Financial Statements and Exhibits.

(d) Exhibits

Exhibit No.Description99.1Press release dated January 14, 201999.2DXL Investor Presentation - January 2019

SIGNATURES

Pursuant to the requirements of the Securities Exchange Act of 1934, the registrant has duly caused this report to be signed on its behalf by the undersigned hereunto duly authorized.

DESTINATION XL GROUP, INC.

January 15, 2019 Date: By:

/s/ Robert S. Molloy
Robert S. Molloy
Senior Vice President, Chief Administrative Officer, General Counsel and Secretary



January 14, 2019

Destination XL Group, Inc. Announces Holiday Sales Results; Announces Launch of Wholesale Division

CANTON, MA -- Destination XL Group, Inc. (NASDAQ:DXLG), the largest omni-channel specialty retailer of big and tall men's apparel, today announced that total sales for the 9-weeks ended January 5, 2019 increased 1.4% to \$102.7 million as compared to \$101.3 million for the 9-weeks ended December 30, 2017. Comparable sales increased 3.6% for the 9-weeks ended January 5, 2019 compared to the 9-weeks ended January 6, 2018. The increase in comparable sales was partially offset by a decrease of \$1.6 million from the shift in calendar weeks due to the 53rd week in fiscal 2017. Based on the holiday sales results and expectations for the remainder of the fourth quarter, the Company is reiterating its full-year guidance as previously disclosed.

David Levin, Acting CEO, commented, "We are pleased to report that our sales results for the critical holiday selling season were in line with our expectations. We experienced strong sales increases in both our store and direct channels as our customers continue to respond favorably to our merchandise assortment and marketing programs."

As part of its strategic growth plan, today the Company is also announcing that it has launched a wholesale business unit focused on product development and distribution relationships with key retailers. As a result of this new model, the Company intends to develop and distribute both private label and co-branded men's big and tall apparel lines.

"DXL Men's Apparel is the industry leader in the men's big and tall apparel and accessories market. We believe there is an opportunity to bring our big and tall expertise in comfort, fit and style to leading apparel retailers who recognize the growth potential of this dynamic market niche. This model will allow DXL to leverage its extensive big and tall experience and industry knowledge with its current product development infrastructure, affording a broader market reach, including new distribution channels and increased brand awareness beyond the current DXL footprint," Levin concluded.

As part of this initiative, the Company is pleased to announce that it has been selected as the provider of men's big and tall sizes for the Amazon Private Brand, Amazon Essentials, which is now available for customers on AmazonEssentials/BigandTall. In particular, the Company will provide a range of styles in sizes 2XL and above with branding that communicates "Amazon Essentials Fit by DXL."

The Company plans to report its actual fourth-quarter and fiscal 2018 financial results on March 22, 2019, when management also will conduct its quarterly conference call to discuss its results for fiscal 2018, as well as its fiscal 2019 outlook.

As previously announced, Destination XL Group, Inc. will participate in the 2019 ICR Conference to be held at the JW Marriott Orlando Grande Lakes in Orlando, Florida on January 14-16, 2019. Management is scheduled to present on Tuesday, January 15, 2019 at 11:00 a.m. Eastern Time. The presentation will be hosted by David Levin, Acting Chief Executive Officer, and Peter Stratton, Executive Vice President, Chief Financial Officer, and Treasurer. The presentation will be available to interested parties via a live audio webcast at http://wsw.com/webcast/icr5/dxlg/.

The presentation will be webcast live and available for replay in the Investor Relations section of Destination XL's website at investor.destinationxl.com

About Destination XL Group, Inc.

Destination XL Group, Inc. is the largest retailer of men's apparel in sizes XL and up, with operations throughout the United States as well as in London, England and Toronto, Canada. Subsidiaries of Destination XL Group, Inc. operate DXL Men's Apparel retail and outlet stores, Rochester Clothing stores, Casual Male XL retail and outlet stores, and an e-commerce site at dxl.com offers a multi-channel solution similar to the DXL store experience with the most extensive selection of online products available anywhere for the XL guy. The Company is headquartered in Canton, Massachusetts. For more information, please visit the Company's investor relations website: https://investor.destinationxl.com.

Forward-Looking Statements

Certain statements and information contained in this press release constitute forward-looking statements under the federal securities laws, including statements regarding the Company's expectations with respect to the impact of its new wholesale business on market reach, including new distribution channels and increased brand recognition, and financial results for fiscal 2018. The discussion of forward-looking information requires management of the Company to make certain estimates and assumptions regarding the Company's strategic direction and the effect of such plans on the Company's financial results. The Company's actual results may differ materially from forward-looking statements made by the Company. The Company encourages readers of forward-looking information concerning the Company to refer to its filings with the Securities and Exchange Commission, including without limitation, its Annual Report on Form 10-K filed on March 23, 2018, that set forth certain risks and uncertainties that may have an impact on future results and direction of the Company, including the risks relating to the Company's execution of its DXL strategy and ability to grow its market share, predict customer tastes and fashion trends, forecast sales growth trends and compete successfully in the United States men's big and tall apparel market.

Forward-looking statements contained in this press release speak only as of the date of this release. Subsequent events or circumstances occurring after such date may render these statements incomplete or out of date. The Company undertakes no obligation and expressly disclaims any duty to update such statements.

Investor Contact: ICR, Inc. Tom Filandro 646-277-1200

646-277-1200 Source: Destination XL Group, Inc.

















ICR Conference January 15, 2019

Forward-Looking Statements and Non-GAAP disclosures

Forward-Looking Statements:

Certain information contained in this presentation constitute forward-looking statements under the federal securities laws and include statements regarding the Company's expectations with respect to its growth opportunities and long-term objectives, with respect to sales, gross margin, SG&A expenses, free cash flows, EBITDA, Adjusted EBITDA, Adjusted EBITDA margin and capital expenditures for fiscal 2018 and the development of its wholesale business channel. The discussion of forward-looking information requires management of the Company to make certain estimates and assumptions regarding the Company's strategic direction and the effect of such plans on the Company's financial results. Such forward-looking statements are subject to various risks and uncertainties that could cause actual results to differ materially from those indicated. Such risks and uncertainties may include, but are not limited to: the failure to execute the Company's DXL strategy and grow market share, failure to successfully grow our wholesale business, failure to compete successfully with our competitors, failure to predict fashion trends, extreme or unseasonable weather conditions, economic downturns, a weakness in overall consumer demand, trade and security restrictions and political or financial instability in countries where goods are manufactured, fluctuations in price, availability and quality of raw material, the interruption of merchandise flow from the Company's distribution facility, and the adverse effects of general economic conditions, political issues abroad, natural disasters, war and acts of terrorism on the United States and international economies. These, and other risks and uncertainties, are detailed in the Company's Annual Report on Form 10-K filed with the Securities and Exchange Commission for the fiscal year ended February 3, 2018 filed on March 23, 2018 and other Company filings with the Securities and Exchange Commission. The Company assumes no duty to update or revise its forward-looking statements even if experience or future changes make it clear that any projected results expressed or implied therein will not be realized.

Non-GAAP Measures:

Adjusted Net Loss, Adjusted Net Loss Per Diluted Share, EBITDA, Adjusted EBITDA, Adjusting EBITDA margin, Free Cash Flow are non-GAAP measures. The Company believes that these non-GAAP measures are useful as additional means for investors to evaluate the Company's operating results, when reviewed in conjunction with the Company's GAAP financial statements. Please see Appendix A for additional information concerning these non-GAAP measures and a reconciliation to their respective GAAP measures, as applicable.




Agenda

- DXLToday
- Key Objectives and Strategies
 - 1. Grow market share and top-line sales
 - Launch a new wholesale distribution channel
 - Improve operating efficiency and productivity



ĎXĽ

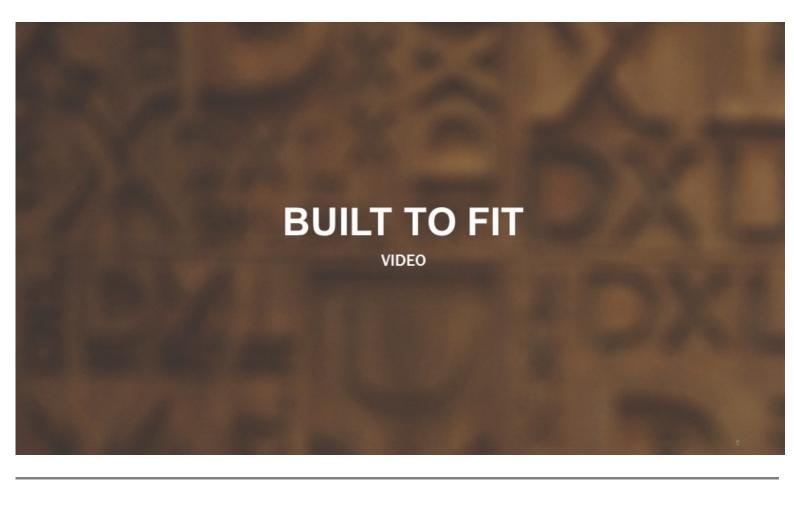


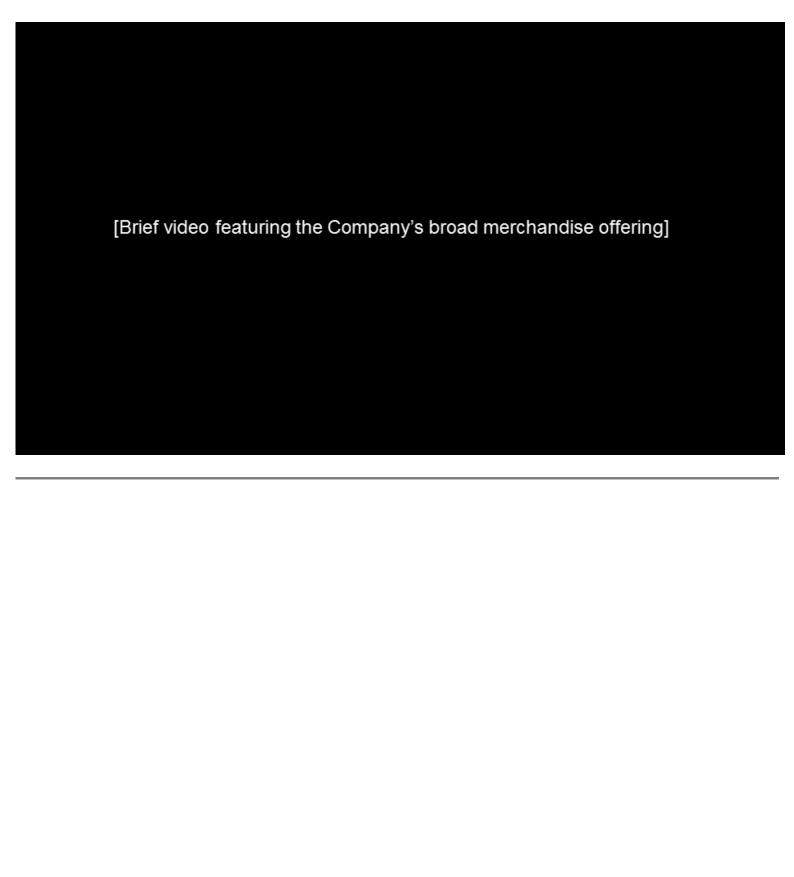
DXL offers a premium, personalized shopping experience with a mix of designer and private label brands





DXL





Some facts & figures...


- 231 DXL Retail locations; avg. age < 5 yrs. old
- 95 CMXL and 5 Rochester locations
- Annual sales > \$470.0 million
- 21% e-commerce penetration
- · Adjusted EBITDA margin % improving



ĎXĽ

1. Grow market share and top-line sales

- Customer segmentation
- New marketing activities
- New merchandising initiatives
- Customer experience innovation
- Rebranding of Casual Male XL stores to DXL

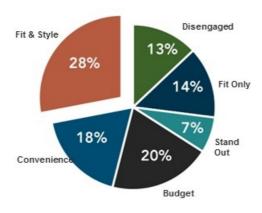


Customer Segmentation

Using consumer data to drive strategy

- A six-month market segmentation and market analysis project completed in October 2018
 - o 4k Big & Tall men
 - Combination of on-line, in-home and focus group interviews
 - o Goals
 - Understand overall market structure and key competitors
 - Understand their daily lives, shopping habits, style choices, top brands/retailers – and find the highest potential target on which to focus

The Big & Tall market can be categorized into 6 distinct segments



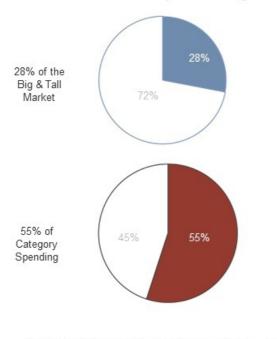
The "Fit & Style" segment is a strong target for DXL.


- Interested in style, trends, what's new
- Engaged in the category, shopping process
- Looks for guidance and assistance



Source: DXL Segmentation Research, 2018 via Upstart Innovation

We can now efficiently focus on our highest potential customers to drive profitable growth






ĎΧĽ

Source: DXL Segmentation Research, 2018 via Upstart Innovation

Our marketing is pivoting to a more targeted, personalized, data-driven model.



- Future efforts will focus on leveraging data to acquire new Fit and Style customers in the digital space
- DXL will then create ongoing, personalized communication based on our understanding of his shopping habits and style needs
- In fiscal 2019, DXL is upgrading its CRM systems

DXL







New Marketing Activities

We have introduced an updated creative look and feel to better connect with this target customer

- Younger, more contemporary, more aspirational
- Elevated style in model selection, photography
- More focus on fashion styles





...and a premium lookbook/catalog brought the brand to life


- Test program in 2018
- · Rollout in 2019







Collaborations with XL athletes – the biggest influence for the Big & Tall customer







Brian Urlacher • November, 2018 WWE (Sheamus and Cesaro) • December, 2018

Content leveraged across digital advertising, social media and dxl.com

DXL

New Merchandising Initiatives

New merchandising strategies are catering to this Fit and Style customer.

- Everyday basics now complemented with a growing percentage of "fashion" styles with strong results to date
- Merchandise assortment now consists of over 100 national brands and 9 private label brands
- Very positive results with new marquee brands The North Face and Vineyard Vines





MICHAEL KORS ONEILL COLE HAAN Psycho Bunny

Reebok Columbia

COLE HAAN

COLE

GEOFFREY BEENE

NATIONAL BRANDS

PRIVATE LABEL BRANDS





Customer Experience Innovation

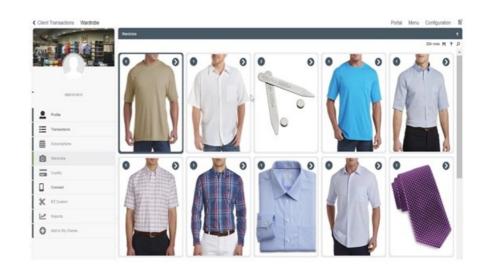
The DXL store experience is best-in-class - recent innovations provide an even greater guest experience

DXL Clienteling program

 The DXL clienteling program allows associates to "look into a guest closet" and see all of his purchases in stores and on-line – including pictures of each item purchased

DXL Universe program

 Allows store associates to easily access the company's full merchandise assortment online and add items to the store sale -completed in a single, seamless transaction.





In September, the DXL e-commerce site was relaunched to provide customers an enhanced browsing and buying experience.









Rebranding of Casual Male XL to DXL


Mesquite, TX • 2018



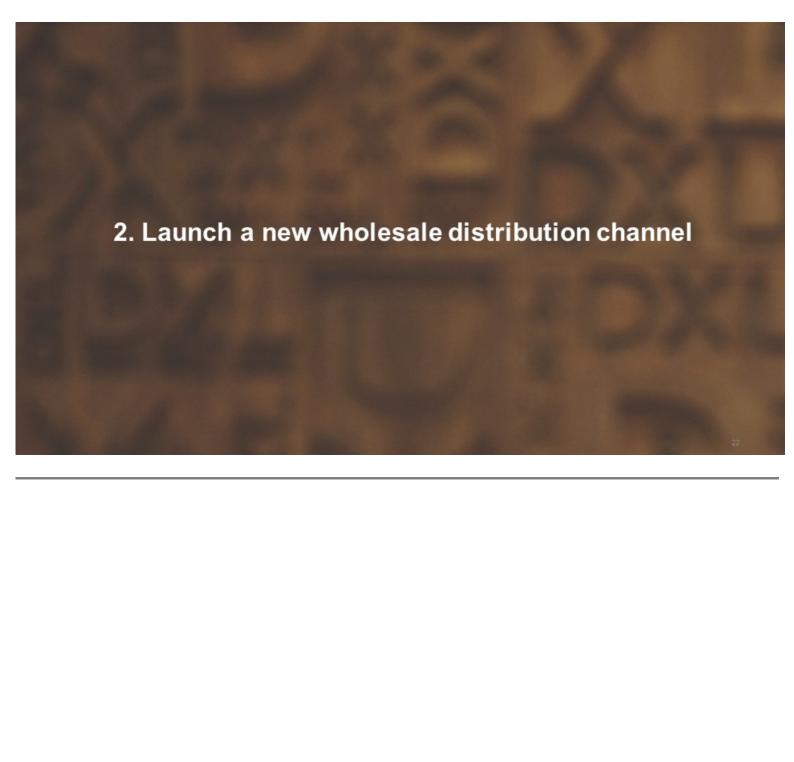


Strategy going forward

- To date, we have rebranded 5 Casual Male XL stores to DXL
- Leverages brand awareness and marketing investment in DXL
- Of the 95 remaining, 60 potential conversions
- Expect to rebrand 10-15 stores annually
- Capital expenditures significantly less than a new store
- Expectations of 20% comp sales with a strong ROI



DXL





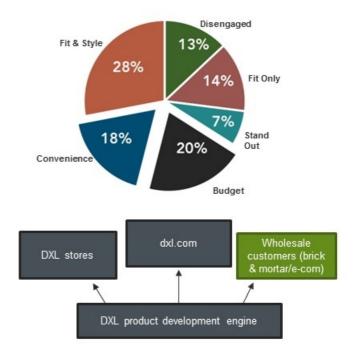
For other men's apparel retailers, DXL can provide unique value

- DXL is the expert in Big & Tall apparel – it's all we do
- We currently develop 9 of our own private label lines
- Merchandise construction includes DXL fit specifications
- DXL return rate is less than 10%



Wholesale distribution will provide a third revenue stream for DXL

- Allows us to access new customers who don't currently shop at DXL
 - · Budget/convenience customers
 - · Women/gift givers buying for men
 - · Store buyers not located near a DXL
- Creates awareness of the DXL brand via high-traffic shopping environments
- Lowers input costs more units reduce overall product cost structure
- Leverages existing infrastructure including DXL design, product development, and sourcing





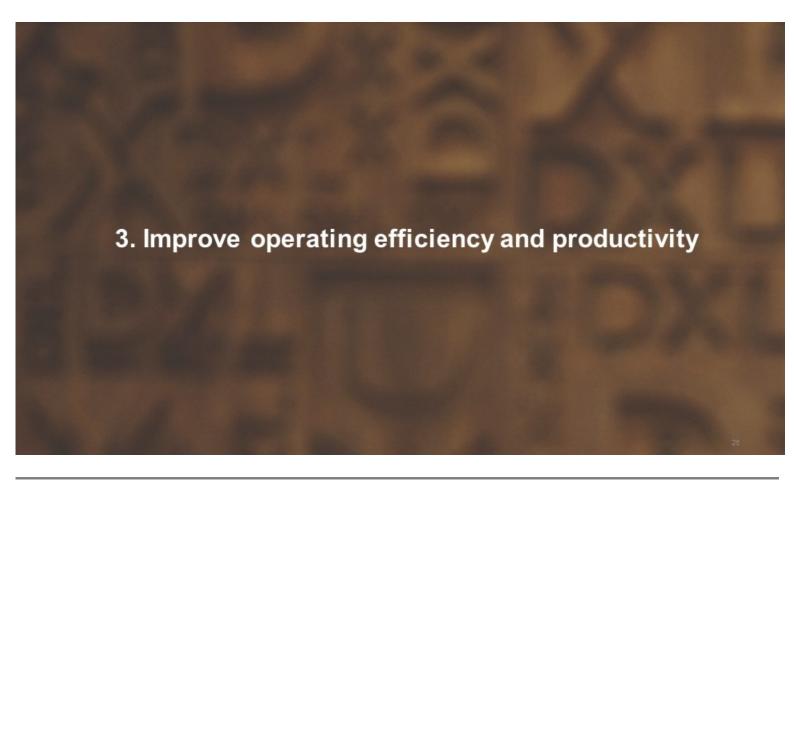
As part of this initiative, DXL has been selected as the provider of Men's Big & Tall sizes for the Amazon Private Brand, Amazon Essentials.

- DXL will provide a range of styles 2XL and above
- Branding communicates
 "Amazon Essentials fit by DXL"
- The assortment is currently available on Amazon.com



www.amazon.com/AmazonEssentials/BigandTall





Long-Term Objective: Improving Operating Efficiency

	LONG- TERM GOAL	FISCAL 2018 ESTIMATE*	FISCAL 2017 ACTUAL
Sales	100.0%	100.0%	100.0%
Gross Margin %	46.5%	44.9%	45.0%
SGA%- Customer Facing	21.5%	23.3%	24.7%
SGA%- Corporate Support	15.0%	16.1%	16.6%
Adjusted EBITDA %	10.0%	5.5%	3.7%

- All of our strategic and tactical decisions are being made with the objective to drive the business to a 10% EBITDA margin.
- We are progressing toward this goal through corporate restructuring, efficient marketing spend, rationalize unproductive stores, and improved gross margin.

^{*} Fiscal 2018 assumes mid-point of guidance



Long-Term Objective: Improving Cash Flow

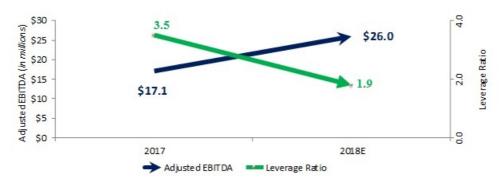
	LONG-TERM GOAL	FISCAL 2018 ESTIMATE*	FISCAL 2017 ACTUAL
Adjusted EBITDA	10.0%	5.5%	3.7%
Restructuring & CEO Transition Costs		0.8%	
EBITDA	10.0%	4.7%	3.7%
Capital Expenditures	-2.1%	-2.2%	-3.6%
Interest & Taxes	-0.1%	-0.7%	-0.7%
Working Capital	-0.8%	0.7%	2.5%
Free Cash Flow	7.0%	2.6%	1.8%

- With our store buildout essentially complete, we expect our Capital Expenditures to settle in at approximately 2% of Sales and another 1% annually for working capital, interest, and taxes
- Our long term goal is to deliver a cash generating business of approximately 7% annually

^{*} Fiscal 2018 assumes mid-point of guidance



Long-Term Objective: Improving Leverage



Fiscal Year:	2017	2018E(3)
Total Debt (1)	\$59.9	\$50.0
Adjusted EBITDA (2)	\$17.1	\$26.0
Debt/Adj. EBITDA	3.5	1.9

Gross, before unamortized debt issuance costs.

Adjusted EBITDA is a non-GAAP measure. See appendix A for a reconciliation of this non-GAAP measure. Assuming mid-point of adjusted EBITDA guidance and a corresponding \$9.9m decrease in total debt.



Long-term Objective: Improving Inventory Productivity

Inventory Turn 2.6 2.5 2.4 2.3 2.2 2.1 2.0 1.9 1.8 Q1 Q3 Q4 Q1 Q2 Q3 Q4 Q1 Q2 Q3 Q2 Fiscal 2016 Fiscal 2017 Fiscal 2018

- Our inventory turnover has improved from 1.9 at the beginning of fiscal 2016 to 2.5 in the third quarter of 2018.
- Inventory turnover has improved 32% over the past three years.



Key Objectives and Strategies

- 1. Grow market share and top-line sales
- 2. Launch a new wholesale distribution channel
- 3. Improve operating efficiency and productivity

Q3 2018 Financial Results

Financial Highlights: Q3 2018



Comparable sales increased in Q3

Total sales increase of 3.2% Q3' 18 vs. Q3' 17, increases in comparable sales and non comp sales partially offset by closed stores. Q3'18 sales also benefited from a shift in weeks due to the $53^{\rm rd}$ week in FY17



E-commerce sales as a percentage of total sales, on a trailing twelve-month basis, vs. 20.8% for trailing twelve-month at end of Q3' 17



Net loss for Q3

- Versus a net loss of \$(5.7)m in Q3' 17
- ·On an adjusted basis:
 - · Adjusted net loss of \$(1.0) m in Q3' 18 vs.
 - · Adjusted net loss of \$(4.2)m in Q3' 17



Financial Highlights: First Nine Months 2018



Comparable sales for YTD

Total sales increase of 3.1% YTD 2018 vs. YTD 2017



Adjusted EBITDA *
Vs. \$12.1m for YTD 2017



Net loss for YTD

Versus a net loss of \$(15.5) million YTD 2017

YTD 2018 includes corporate restructuring charge of \$2.5m

YTD 2017 includes asset impairment charge of \$1.7m

Inventory has decreased by 3.5m, or 2.9%, as compared to the end of the third quarter of last year. Over a two-year basis, inventory has decreased by 11.8m, or 9.2% from the end of the third quarter of FY 16



Financial Highlights: Nine Months 2018 YOY



On a non-GAAP basis, Adjusted EPS, assuming a normalized 26% tax rate and before corporate restructuring and asset impairments, was \$(0.06) per diluted share for the first nine months of 2018, compared with \$(0.21) per diluted share for the first nine months of 2017. See Appendix A for a reconciliation to its comparable GAAP measure.

^{**} Adjusted EBITDA is a non-GAAP measure; see Appendix A for a reconciliation to its comparable GAAP measure.



Financial Highlights: Cash Flow & Balance Sheet

(\$ in millions, except %)	YTD Q3 2017	YTD Q3 2018
Capital Expenditures:		
DXL stores	\$12.6	\$1.8
Other maintenance/infrastructure	<u>5.8</u>	8.0
Total	\$18.4	\$9.8
Inventory	\$119.9	\$116.4
Clearance inventory	9.7%	11.7%
Total debt, net of unamortized debt issuance costs	\$81.4	\$72.0
Borrowings under revolving credit facility	\$68.2	\$57.3
Excess availability	\$38.2	\$45.4

- Decrease in DXL CAPEX due to fewerDXL openings than in the prior year, offset slightly by an increase in CAPEX related to IT and website initiatives.
- Inventory decrease of \$3.5M, or 2.9% as compared to Q3' 17 as a result of inventory optimization project.
- In Q2'18, New \$140M, 5 YR secured facility with Bank of America. Includes \$125M Revolving Ioan facility and \$15M FILO term facility. Borrowing rates on revolving facility decreased 25 basis points. Borrowing rates on FILO term Ioan improved 350 to 375 basis points from prior Term Loan facility.



Financial Highlights: FY 2018 Guidance

(\$ in millions, except per share data)	Guidance
Sales	\$470.0~\$474.0
Total comparable sales increase	2.5-3.5%
Gross margin	44.9%
Adjusted EBITDA*	\$24.0~\$27.0
Net loss per share, diluted	\$(0.20)~\$(0.26)
Adjusted net loss per diluted share *	\$(0.08)~\$(0.13)
Total Capital expenditures	Approximately \$10.7
DXL capital expenditures	Approximately \$1.8
Free cash flow*	\$10.0 to \$14.0
Free cash flow before DXL capital expenditures*	\$11.8 to \$15.8

^{*} Adjusted EBITDA, Adjusted net loss per diluted share, Free Cash Flow and Free Cash Flow before DXL expenditures are non-GAAP measures. See Appendix A for a reconciliation of these non-GAAP measures to their comparable GAAP measures.



Non-GAAP Reconciliation

GAAP TO NON-GAAP NET LOSS TO ADJUSTED EBITDA

The Company uses non-GAAP financial measures, such as "Adjusted EBITDA," "Free Cash Flow," "Free Cash Flow before DXL Capital Expenditures," "Adjusted net income (loss)" and "Adjusted net income (loss) per diluted share" in assessing its operating performance. The Company believes that these non-GAAP measures serve as an appropriate measure to be used in evaluating the performance of its	
business. The Company defines adjusted EBITDA as Earnings before	
Interest, taxes and depreciation and amortization before restructuring	
charges, asset impairment charges and CEO transition costs. Free cash flow is defined as cash flow from operating activities less capital	
expenditures. Adjusted net income (loss) and Adjusted net income (loss) per diluted share are calculated assuming a normalized tax rate of 26%	
and are before restructuring charges, asset impairment charges and CEO transition costs.	

These measures as defined by the Company may not be comparable to
similarly titled measures reported by other companies. The Company does
not intend for non-GAAP financial measures to be considered in isolation
or as a substitute for other measures prepared in accordance with GAAP.
The following tables provide a reconciliation of for each of these Non-
GAAP measures.

		For the three months ended				For the nine months ended					
	Nevemb	ber 3, 2018	Octobo	28, 2017	Novemi	er 3, 2018	Octob	28, 2017			
(in millions)	1		7. 97.77								
Net loss (GAAP basis)	\$	(2.0)	8	(5.7)	8	(6.3)	S	(15.5)			
Add back:											
Corporate restructuring		0.3				1.9		-			
CEO transitio n costs		0.4				0.6		-			
Impairment of a mets								1.7			
Provision for income taxes		2						0.1			
Interest expense		0.8		0.9		2.6		2.5			
Depreciation and amortization		7.2		7.7		21.9		23.3			
Adjusted EBITDA (non-GAAP basis)	S	6.6	S	2.8	S	20.7	S	12.1			

GAAP TO NON-GAAP NET INCOME (LOSS) TO ADJUSTED NET INCOME (LOSS)

			Fort	the three r	mon	he chácá					Fort	the nine t	mo no	the ended		
		No vember 3, 2015 October			er 25, 2017 Nov			Novemb	mb er 3, 2015			October 25, 2017				
for the words, executing or there done	_	s		diluted	_	1		d Suned h are	_	5		d Suned th are	_	5		diluted thare
Nations (GAAPbasis)	5	(2,005)	5	(0.04)	3	(5.706)	5	(0.12)	5	(6,300)	5	(0.12)	5	(15,502)	5	(0.32
Adjust		44		40.00		411.114		4-1-4		40,000		4		410,000		
Comporate restructurits g		262	5	0.01		-		-		1,922	5	0.04				-
CEO transition costs		420	5	0.01		-				530	5	0.01		-		-
Impairment of accets		-		-		-		-		-		-		1,715	5	0.00
Add back actual in come tax grovision (benefit)		(22)		- 4		-				(19)		-		64		-
Add in come tax benefit, assuming a normal taxrate of 26%		367	3	0.01		1,454	5	0.03		1,005	5	0.02		3,567	5	0.01
Adjusted not loss (non-GAAP basis)	5	(988)	2	(0.02)	5	(4,222)	3	(0.09)	5	(2,562)	5	(0.05)	2	(10,153)	5	(0,21)
Weighted average number of common shares outstanding																
diluted basis for a net loss position				69,252				45,607				49,065				45,966



Non-GAAP Reconciliation Cont.

GAAP TO NON-GAAP FREE CASH FLOW RECONCILIATION

For the nine months ended

(te millionz)	Novem	October 28, 2017			
Cash flow from operating activities (GAAP basis)	\$	(1.3)	S	5.2	
Capital expenditures, infrastructure projects		(8.0)		(5.8)	
Capital expenditures for D.XL stores		(1.8)		(12.6)	
Free Cash Flow (non-GAAP basis)	S	(11.1)	S	(13.2)	

2018 FORECAST GAAP TO NON-GAAP RECONCILIATIONS

Fire	1201	
1000000		.8
	- 1	per diluted share
\$(9.8)-\$(12.8)		
1.9		
2.1		
0.1		
3.4		
29.3		
\$24.0-\$27.0		
\$(9.8)-\$(12.8)		\$(0.20)-\$(0.26)
1.9		\$0.04
2.1		\$0.04
1.8 - 2.7		\$0.04-\$0.05
\$(4.0) -\$(6.1)		\$(0.08)-\$(0.13)
49.1		
\$22.5 - \$26.5		
(10.7)		
(1.8)		
\$10.0-\$14.0		
	2.t 1.8 - 2.7 \$(4.0) -\$(6.1) 49.1 \$22.5 -\$26.5 (10.7) (1.8)	2.1 1.8 - 2.7 \$(4.0) - \$(6.1) 49.1 \$22.5 - \$26.5 (10.7) (1.8)



INVESTOR CONTACT

Tom Filandro
Managing Director, ICR
646-277-1235 (D)
Tom.Filandro@ICRINC.com
www.dxl.com

